2023-2024 MDUSBC Youth Scratch Pattern 43

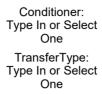



43 Feet Oil Pattern Distance: 43 Feet **Reverse Brush Drop:** Oil Per Board: 50 uL 15.1 mL 12.1 mL 27.2 mL **Forward Oil Total: Reverse Oil Total: Volume Oil Total:** Forward Boards Crossed: 302 Boards Reverse Boards Crossed: 242 Boards 544 Boards **Total Boards Crossed:**

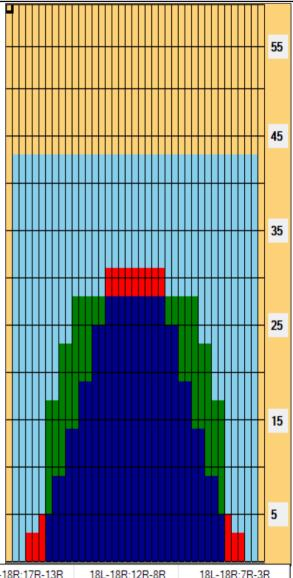
2 4 3 6 4 8	L L SL	2R 4R	1 2	14	37				
3 6 4 8	L		2		31	0.0	0.0	0.0	1850
4 8				14	66	0.0	3.9	3.9	3300
		6R	1	14	29	3.9	5.8	1.9	1450
5 1	L	8R	2	14	50	5.8	9.7	3.9	2500
	0L	10R	2	18	42	9.7	14.8	5.1	2100
6 1	2L	12R	2	18	34	14.8	19.9	5.1	1700
7 1	4L	14R	2	18	26	19.9	25.0	5.1	1300
8 1	6L	16R	2	22	18	25.0	31.2	6.2	900
9 1	6L	16R	0	22	0	31.2	38.0	6.8	0
10 1	6L	16R	0	30	0	38.0	43.0	5.0	0
0 []	6L	16R	0	30	0	38.0	43.0	5.0	

3	6L	6R	1	14	29	3.9	5,8	1.9	1450		
4	8L	8R	2	14	50	5.8	9.7	3.9	2500		
5	10L	10R	2	18	42	9.7	14.8	5.1	2100		
6	12L	12R	2	18	34	14.8	19.9	5.1	1700		
7	14L	14R	2	18	26	19.9	25.0	5.1	1300		
8	16L	16R	2	22	18	25.0	31.2	6.2	900		
9	16L	16R	0	22	0	31.2	38.0	6.8	0		
10	16L	16R	0	30	0	38.0	43.0	5.0	0		
M ·	4										
	Start	Stop	Loads	Speed	Crossed	Start	End	Feet	T.Oil		
4	21					40.0		45.0			

Nore /														
	Start	Stop	Loads	Speed	Crossed	Start	End	Feet	T.Oil					
1	2L	2R	0	30	0	43.0	28.0	-15.0	0					
2	11L	11R	2	18	38	28.0	22.9	-5.1	1900					
3	9L	9R	3	14	69	22.9	17.0	-5.9	3450					
4	7L	7R	5	14	135	17.0	7.1	-9.9	6750					
5	5 2L 2R 0 14 0 7.1 0.0 -7.1													
4														







١	Item Description	3L-7L:18L-18R	8L-12L:18L-18R Middle Track:Middle	13L-17L:18L-18R	18L-18R:17R-13R	18L-18R:12R-8R Middle:Middle Track	18L-18R:7R-3R Middle:Outside Track	
\vdash	Track Zone Ratio	6	1.52	1.07	1.07	1.52	6	

